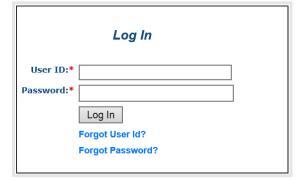


## **VERMONT PRODUCE SAFETY IMPROVEMENT GRANTS**

How to Submit an Application in WebGrants

1

Log in to WebGrants at agriculturegrants.vermont.gov.

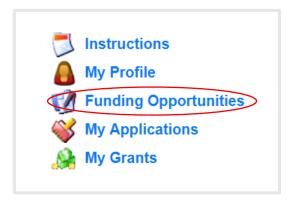


Note

If you have not previously registered in WebGrants, click **Register Here** and complete the registration form.

**Register Here** 

From the Main Menu, click Funding Opportunities.



Under Opportunity Title, click FY19 VT Produce Safety Improvement Grants

Program	Opportunity Title
Big E	Big E 2019 - Vendor Application
Trade Show Assistance	FY19 Trade Show Assistance Grants
	FY19 VT Produce Safety Improvement Grants - Round Three

4

Review the Opportunity Details, then click Start a New Application.





5 Complete the General Information form.



Click **Save**, then **Go to Application Forms**.





**Go to Application Forms** 

7 Complete each form listed under Application Forms.



As you complete each form, click Save, then Mark as Complete.





**Mark as Complete** 

**9** Click **Edit** to make changes to your responses.



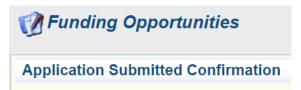
When you have completed each form and marked all as complete, click **Submit**.



A	Application Details Submit Withdraw
Complete?	Last Edited
✓	01/03/2019
✓	01/03/2019

All Forms must be marked complete before you can successfully submit your application.

After you submit your application, you will see an **Application Submitted Confirmation**.





Make sure to add agriculturegrants.vermont@webgrantsmail.com to your email contact list to ensure you receive messages and alerts from the system.

For technical assistance with WebGrants, please contact our Grants & Contracts Team:

Diana Ferguson Grants Specialist Diana.Ferguson@vermont.gov Melissa M. Moon Grants & Contracts Specialist Melissa.Moon@vermont.gov

Last Updated Jan 2019